Kuva 2-1

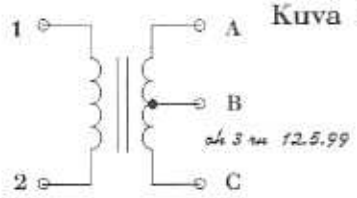

Muuntaja

Kuva 2-2

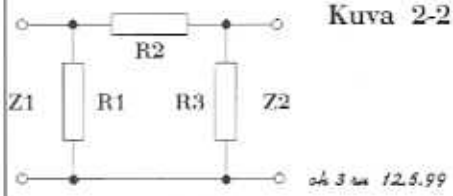

Resistiivinen sovituselin

Kuva 2-3

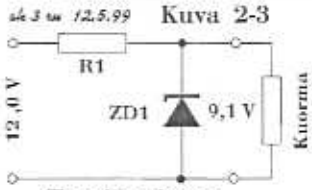

Tasajännitteen stabilointi zenerdiodilla

Kuva 3-1

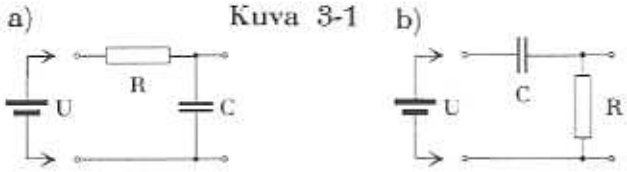

ok 3 ru 17.11.97

RC-piiri

CR-piiri

Kuva 3-2

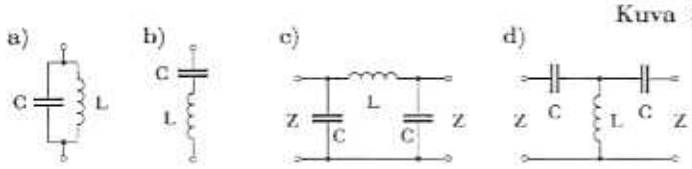

ok 3 ru 28.12.92

Tavallisimmat suodatintyypit

Kuva 3-5

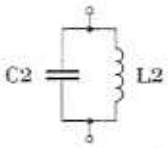

ok 3 ru 28.12.92

Kuva 3-3

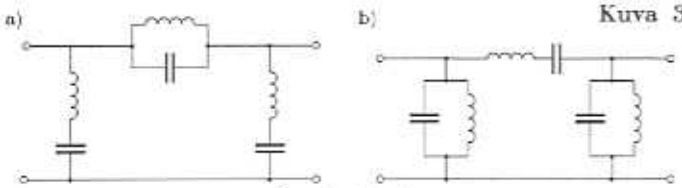

ok 3 ru 10.5.99

Suodattimia

Kuva 3-6

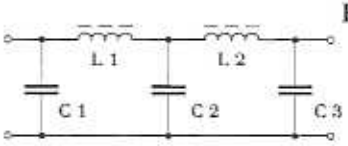

ok 3 ru 2.9.97

Kuva 3-4

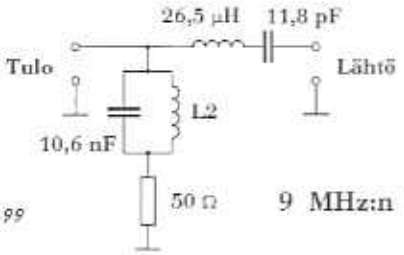

ok 3 ru 10.5.99

9 MHz:n diplekseri

Kuva 3-8

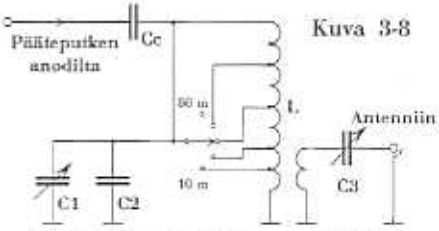

ok 3 ru 9.5.99

Putkipäätevahvistimen tankkipiiri

Kuva 3-7

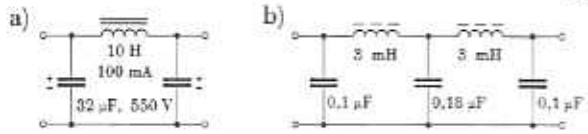

ok 3 ru 2.9.97

Esimerkkisuodattimia

Kuva 3-9

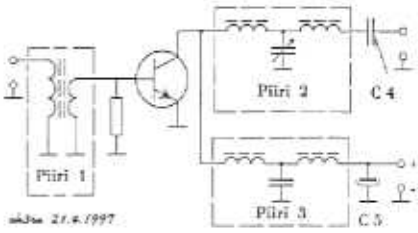

ok3ru 21.4.1997

Transistorivahvistimen piirit

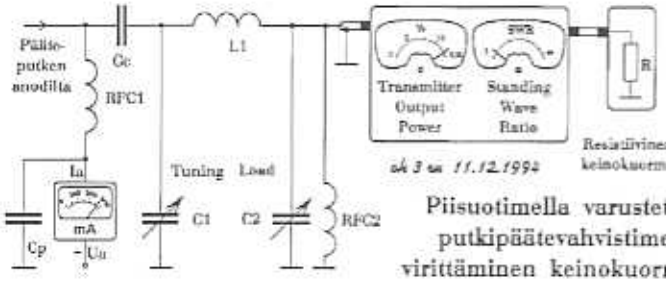

Kuva 5-11

Piisuotimella varustetun putkipäätevahvistimen virittäminen keinokuormaan

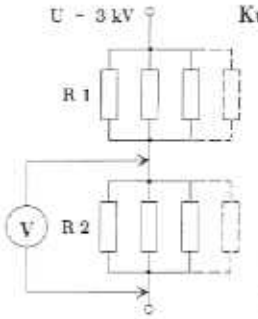

Kuva 8-1

Suurjännitteen mittaus

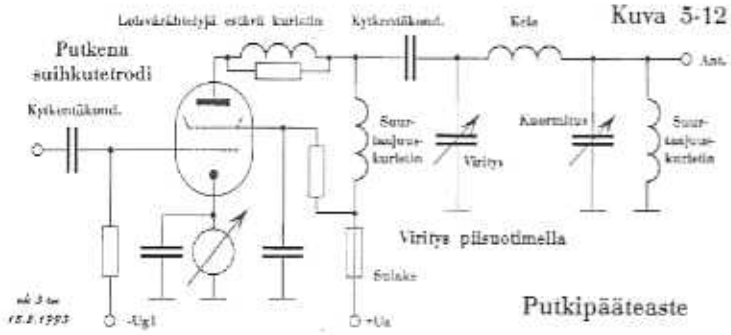

Kuva 5-12

Putkipääteaste

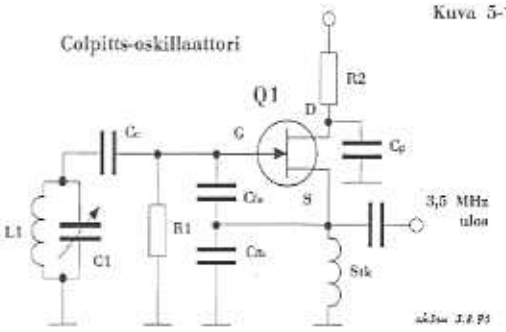

Kuva 5-13

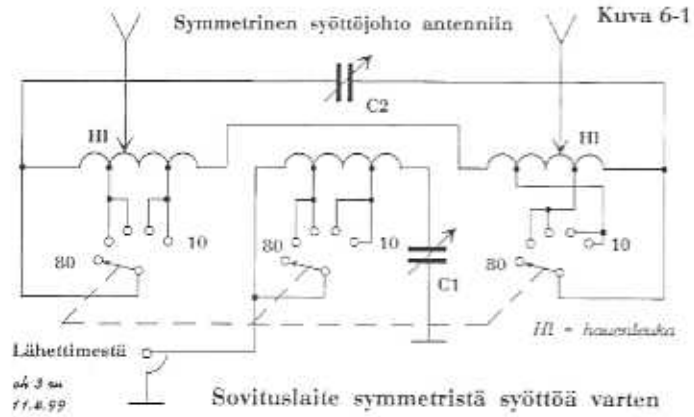

Kuva 6-1

Sovituslaite symmetristä syöttöä varten

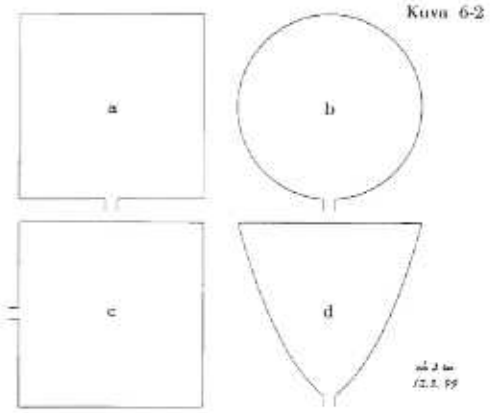

Kuva 6-2

Kvadiantennin syöttötapoja

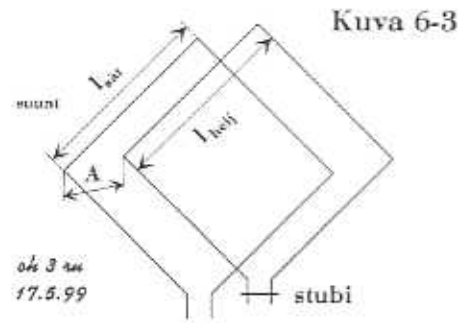

Kuva 6-3

2-elementtinen kvadiantenni

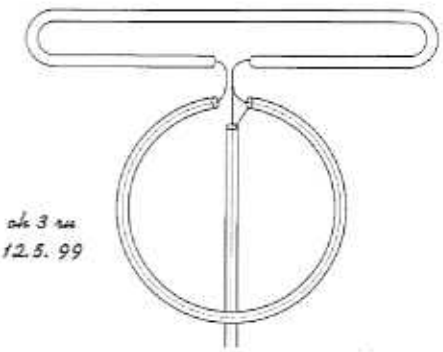

Kuva 6-4

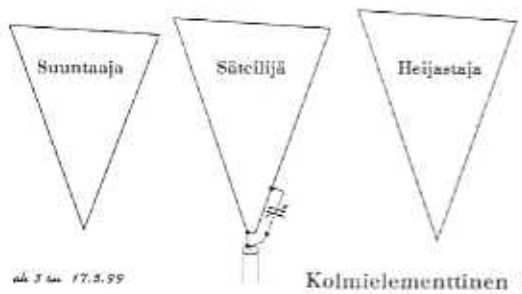

Kuva 6-5

Kolmielementtinen deltaluuppi

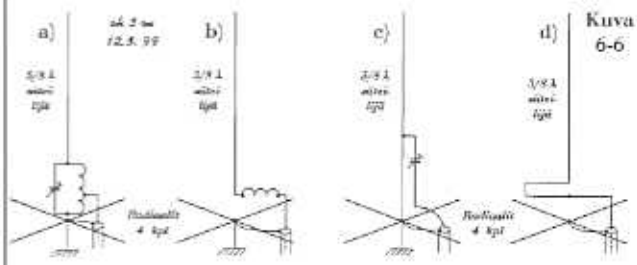

Kuva 6-6

5/8 aallonpituuden mittaisen pystyantennin syöttötapoja